





NON-CLIMATE CONTROLLED

Standard Specifications:

- 8'6" eave height
- 1/2:12 roof pitch
- 3" roof insulation/DripX
- Gutters/downspouts

ALL MINI STORAGE BUILDINGS

- Partitions and wedge anchors included
- Mini roll up doors included (3x7, 8x7, 9x7, or 10x7)*

*Contact your sales representative for additional sizes

CLIMATE-CONTROLLED

Standard Specifications:

- 9'6" eave height
- 1/2:12 roof pitch
- 6" roof and 4" wall insulation
- Gutters/downspouts
- 5' hallway(s)

POPULAR UNIT MIXES

- 5x10
- 10x10
- 10x15
- 10x20








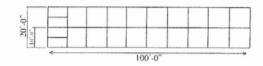


NON-CLIMATE CONTROLLED LAYOUT EXAMPLES

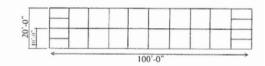
20' SERIES



20-10x10 units




4- 5x10 units 18- 10x10 units




8- 5x10 units 16- 10x10 units


30' SERIES



20- 10x15 units

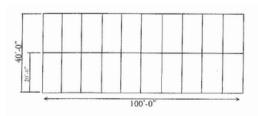


6- 5x10 units 18- 10x15 units

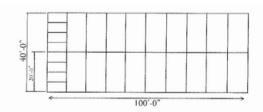


12- 5x10 units 16- 10x15 units

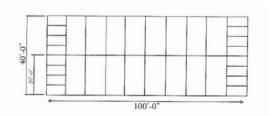
40' SERIES



20-10x20 units



8- 5x10 units 18- 10x20 units



16- 5x10 units 16- 10x20 units